

Energy Road Map Series

Advancing Energy Efficiency/ Energy Conservation in Trinidad and Tobago June 2019

RIC Staff Discussion Paper

TABLE OF CONTENTS

LIST OF	F ACRONYMS AND ABBREVIATIONS ii
EXECU	TIVE SUMMARY1
1.	INTRODUCTION
2.	THE CASE FOR ENERGY EFFICIENCY/ENERGY CONSERVATION
2.1	Global Perspective
2.2	Regional Perspective (Latin America and the Caribbean)11
2.3	Opportunities for Efficiency Improvements Globally13
3.	STATE OF ENERGY EFFICIENCY/ENERGY CONSERVATION EFFORTS – TRINIDAD & TOBAGO
3.1	Policy Framework
3.2	Institutional Structure17
3.3	Legislation and Regulations
3.4	Financial and Fiscal Incentives
3.5	Potential for the uptake of EE/EC with respect to Customer Class
4.	ENERGY EFFICIENCY IMPLEMENTATION – KEY CONSIDERATIONS 22
4.1	Best Policy Practices
4.2	Institutional Frameworks
4.3	Energy Efficiency Policy Setting
5.	PROPOSED APPROACH FOR ADVANCING ENERGY EFFICIENCY/ENERGY CONSERVATION IN TRINIDAD AND TOBAGO 30
6.	APPENDIX

LIST OF ACRONYMS AND ABBREVIATIONS

AMI	-	Advanced Metering Infrastructure	MEEI	-	Ministry of Energy and Energy Industries
Capex	-	Capital Expenditure	MEPS	-	Minimum Energy Performance Standards
Caricom	-	Caribbean Community	MOE	-	Ministry of Education
CFL	-	Compact Fluorescent Light	MOF	-	Ministry of Finance
CO_2	-	Carbon Dioxide	MPU	-	Ministry of Public Utilities
DR	-	Distributed Resources	MT&I	-	Ministry of Trade and Industry
DSM	-	Demand Side Management	NEC	-	National Energy Corporation of Trinidad and Tobago Limited
EC	-	Energy Conservation	NGC	-	National Gas Company of Trinidad and Tobago
ECLAC	-	Economic Commission for Latin America and the Caribbean	NGO	-	Non-Governmental Organization
EE	-	Energy Efficiency	OECS	-	Organization of Eastern Caribbean States
EEF	-	Energy Efficiency Fund	PEEREA	-	Protocol on Energy Efficiency and Related Environmental Aspects
ESCO	-	Energy Service Companies	REEBC	-	Regional Energy Efficiency Building Code
EU	-	European Union	RIC	-	Regulated Industries Commission
EWS	-	Efficient World Scenario	RPT	-	Regional Project Team
GCC	-	Global Climate Change	SE	-	Sustainable Energy
GDP	-	Gross Domestic Product	SEP	-	Sustainable Energy Policy
GHG	-	Green House Gas	T&TEC	-	Trinidad and Tobago Electricity Commission
GoRTT	-	Government of Trinidad and Tobago	TTBS	-	Trinidad and Tobago Bureau of Standards
GWh	-	Giga-Watt Hour	TTSER 2021/ 2030	-	Trinidad and Tobago Sustainable Energy 2021/2030 Roadmap
HDC	-	Housing Development Corporation	TWC	-	Tradable White Certificates
IDB	-	Inter-American Development Bank	TWh	-	Tera-Watt hour
IEA	-	International Energy Association	UN	-	United Nations
IPP	-	Independent Power Producer	UNECE	-	United Nations Economic Commission for Europe
LA&C	-	Latin America and the Caribbean	USD	-	United States Dollar
LED	-	Light Emitting Diode	VA	-	Voluntary Agreement

EXECUTIVE SUMMARY

This Staff Discussion Paper, "Advancing Energy Efficiency/Energy Conservation in Trinidad and Tobago", examines the current energy efficiency (EE)/energy conservation (EC) framework and initiatives in place in Trinidad and Tobago. As part of a series of papers on crucial energy issues in Trinidad and Tobago, the authors of this paper seek to stimulate the national dialogue on EE/EC matters and to sensitize key stakeholders of the opportunities and options to advance the uptake of EE/EC at the national level by presenting an approach for advancing EE/EC in Trinidad and Tobago. The paper highlights the role of EE/EC in the country's policy agenda and the major challenges hindering the uptake and roll out of EE/EC programmes and initiatives in Trinidad and Tobago.

Improving energy efficiency in homes, businesses, schools, governments, and industries is one of the most constructive, cost-effective ways to address the challenges of high energy prices, energy security and independence, air pollution, and global climate change. Despite the clear benefits and the success of energy efficiency programs globally, energy efficiency measures remains critically underutilized in Trinidad and Tobago's energy portfolio. All the core imperatives of energy policy, which include reducing energy bills, decarbonisation, air pollution control, energy security, and energy access by all, are better realized with the implementation of robust and holistic energy efficiency policies. By offering cost-effective opportunities to avoid new energy supply, energy efficiency is increasingly being recognized as the world's "first fuel". There are many no cost and low cost EE measures that can be easily implemented.

The local electricity sector has largely relied on supply-side options (new generating capacity) to meet the growing demand rather than significantly employing EE/EC options to control the rate of growth of the electricity consumption over the years. Energy efficiency/conservation is not the sole responsibility of any single entity in the provision and use of energy services in Trinidad and Tobago. There are a number of stakeholders which include: the Government of Trinidad and Tobago (GoRTT) through its executing ministries/agencies; the Regulated Industries Commission (RIC); Trinidad and Tobago Electricity Commission (T&TEC) and the consumers.

Presently, the advancement of EE/EC in Trinidad and Tobago is hampered in the following ways:

- Absence of consistent national energy and energy efficiency policies and specific targets;
- Absence of a cohesive institutional structure for the implementation and administration of said policy, inclusive of the appropriate regulatory and legislative frameworks;
- Lack of dedicated financing mechanisms;
- Low electricity pricing that does not reflect the market price of natural gas; and
- Prevailing consumer behavior marked by the high consumption of electricity, energy and natural gas relative to that of other jurisdictions.

Reform within the energy sector is necessary at this time in order to promote the efficient use of the country's natural gas resources, as well as to establish sustainable mechanisms to advance and finance the implementation of EE/EC initiatives. The following key activities are proposed in order to address the major challenges that have been identified and to advance EE/EC in Trinidad and Tobago:

- Formulation of policy and mandate;
- Establishment of governance frameworks;
- Formulation of appropriate financing mechanisms; and
- Implementing measures to significantly modify consumer behaviour.

Actions that are proposed to be undertaken by the GoRTT include:

- Establish Energy Efficiency/Energy Conservation policy. This policy should be aligned with international commitments, such as, the Paris Agreement ratified in February 2018.
- Establish national EE and Energy Intensity targets based on the estimated reduction to current electricity consumption levels of the various consumer classes modeled after successful implementation schemes in other jurisdictions. Achievement of the targets should be on a phased basis.
- Assess the current institutional structure with respect to the national EE objectives. Identify the shortcomings and successes to inform the revision of the institutional, regulatory and legislative frameworks.

- Review relevant legislation which pertain to electricity generation, such as, the T&TEC and RIC Acts to address any legislative issues and new legislation arising from the adoption of EE/EC practices.
- Consider the establishment of a government agency with combined focus on EE/EC/RE. (GoRTT). This agency could serve as an effective institution¹ with the key role of executing government policies and strategies through the coordination of EE/EC/RE policies and programmes, including programme design, administration, management, monitoring, and evaluation. Combined focus on EE/EC/RE will provide greater leverage in obtaining funding, staffing and other resources.
- Establish a "Energy Efficiency Fund (EEF)" with the objective of providing financing for the implementation of EE programmes and encouraging EE initiatives among a wide range of stakeholders, including government, equipment suppliers and the building industry. The monies for the fund can be sourced from the government (a specific RE/EE tax can be considered), in addition to grants and loans from multilateral development banks.
- Examine and institute direct (rebates) or indirect (subsidies) public benefits funding mechanisms commensurate with the achievable potential for cost-effective energy efficiency.
- Examine the ability of ESCOs to enter into EE investment transactions with clients. ESCOs may seek financing for the EE investments in the client's facilities and recoup payment through the energy savings achieved from the investments. Also consider the formulation of an agency to coordinate the investment financing and equipment procurement for local EE projects that are implemented and performance guaranteed by certified ESCOs.
- Establish EE targets for the transport, residential and business/industrial sectors based on the national targets.
- Ensure that the natural gas used in the production of electricity is priced at the prevailing market rates.
- Conduct the transition in pricing on a phased basis with a commitment to a firm timeline.

¹ The agency's role should be one that takes lead in promoting, supporting, and facilitating the creation of the enabling environment for key stakeholders to execute activities in order to have the best impacts on the local economy, society, and the environment.

- Adjust electricity tariffs in quick succession based on adjustments in the price of natural gas. Until the true cost of electricity is realized, the motivation to implement EE measures will be low and the level of incentives needed will be artificially high.
- Promote EE initiatives through import restrictions, tax deductions on energy efficient appliances and trade-in programmes.
- Establish time frames and provide the resources for the relevant agencies to develop EE standards and issue EE labels on locally distributed household, water heating, heating, ventilation, and air conditioning (HVAC) appliances and buildings.
- Implement a comprehensive public awareness campaign on energy efficiency and energy conservation practices. This will support other initiatives by providing pertinent information to customers in order to fully appreciate the impact of behavioral change with respect to the use of energy efficient technologies and energy conservation measures in reducing their electricity bills. The public awareness campaign should also target the commercial building sector by identifying and providing demonstrations and training programmes on applicable technology and design modifications, that can be used to improve the energy efficiency of newly constructed or renovated buildings.

Actions that are proposed to be undertaken by the RIC include:

- Conduct Regulatory Impact Assessments of the impact of EE/EC initiatives/targets and smart grid investments in order to balance the fundamental goals of affordability, cost recovery (for sustainable utility operations), and fairness of regulatory objectives specified in legislative frameworks.
- Examine utility-based EE initiatives to ensure that outlays are prudent and effective, and include all investments for distributed resources (DR) and EE measures as negative revenue in calculating regulated revenue.
- Review rate-making frameworks and rate design so that prices signal the value to consumers and society of efficiency in the consumption of electricity.

Actions that are proposed to be undertaken by T&TEC include:

- Apply planning frameworks that integrate demand-side efficiency measures into the assessment of overall strategic scenarios to meet electricity-related energy service needs as part of comprehensive Integrated Resource Planning.
- Adjust all electricity billing cycles from a bi-monthly to a monthly period in order to provide T&TEC's customers with a better appreciation of the cost of their monthly energy use rates. Allow for customers to access their consumption data in real-time to assist with demand management efforts.
- Explore the feasibility of a demand side-management programme, structured around the existing advanced metering infrastructure (AMI), aimed at modifying the pattern of electrical consumption across all of the consumption sectors.

1. INTRODUCTION

The seventh United Nations (UN) Sustainable Development Goal (SDG7) (2015) seeks to ensure access to affordable, reliable, sustainable and modern energy. Two of the 2030 targets of this SDG relate to doubling the global rate of improvement in energy efficiency and enhancing international cooperation to facilitate access to clean energy research and technology. Thus, over the last decade, many countries have promoted and implemented energy efficiency (EE)/energy conservation (EC) efforts as a means of reducing the demand of traditional energy resources. Although energy efficient technologies have been developed and continuously improved over the years, the realization of large scale energy savings continues to be a significant challenge for most countries as they neither establish the enabling environment nor clearly define EE objectives/targets.

In assessing the efficiency of the use of energy in Trinidad and Tobago, the average electric power consumption per capita for the world in 2014 was 3,127 kWh per capita and for the Latin American and the Caribbean (LA&C) region it was 2,129 kWh per capita². The consumption in Trinidad and Tobago³, Suriname and Jamaica in 2014 was 7,134 kWh, 3,632 kWh and 1,056 kWh per capita respectively in that year⁴. It is therefore apparent that Trinidad and Tobago's consumption of electricity per capita was significantly higher than the world and LA&C averages.

Through technical assistance from the European Union (EU) the "Trinidad and Tobago Sustainable Energy 2021/2030 Roadmap (TTSER 2021/2030)" document was produced in 2017. The Roadmap indicated that EE upgrades in the generation plants of the existing Independent Power Producers (IPPs) can lead to significant fuel/energy savings and avoided CO₂ emissions. Also it was indicated that EE options on the demand side including demand side management (DSM)⁵, have the potential of achieving at least 10% of savings (reduction in the load demand) up to the year 2022. However, the Government of Trinidad and Tobago (GoRTT) is yet to establish a Sustainable Energy Policy (SEP) for the country.

² World Bank Database - Electric power consumption (kWh per capita)

³ Trinidad and Tobago is one of the most industrialized countries in the English-speaking Caribbean

⁴ World Bank Database - Electric power consumption (kWh per capita)

⁵ DSM includes load management, energy efficiency and electrification. Load management includes peak dipping, valley filling and load shifting. Energy efficiency involves a reduction in overall energy use. Electrification involves load building over all hours, inclusive of the development of new markets and customers.

The local electricity sector has, thus far, largely relied on supply-side options to meet the growing demand rather than significantly employing EE/EC options to control the rate of growth of the electricity consumption. Ultimately, demand reduction locally will depend on end users making informed decisions, which it is hoped will change the behavioural patterns that drive electricity consumption. This paradigm shift would require the use of a number of different mechanisms in the sector to bring about positive change. The Regulated Industries Commission (RIC), the regulator, and the Trinidad and Tobago Electricity Commission (T&TEC), the sole distributer of electricity, has each published conservation information targeting primarily residential customers⁶. More recently, RIC's pamphlets on energy conservation and usage have been included in the envelopes of T&TEC's customer bills. The general aim has been to educate this class of customers on the benefits of energy conservation practices and the use of energy efficient technologies.

Purpose of Document

The purpose of this paper is to examine the current EE/EC framework and initiatives in place in Trinidad and Tobago. In this regard, the paper will highlight the role of EE/EC in the country's policy agenda and the major challenges hindering the uptake and roll out of EE/EC programmes and initiatives in Trinidad and Tobago. An approach for advancing EE/EC in Trinidad and Tobago will be discussed drawing on research of policies, programmes and practices in regional and international jurisdictions.

It aims to discuss:

- Fundamental aspects (legislation, licensing, pricing regime, and initiatives) of EE/EC;
- The EE/EC Sector in Trinidad and Tobago as it relates to the various stakeholders: Government; Regulator; Service Providers; and Consumers;
- Best practices and implementation frameworks in other jurisdictions; and
- The role of the various stakeholders to best advance the EE/EC Sector in Trinidad and Tobago.

⁶ "Save money on your next electricity bill" - RIC.

[&]quot;Appliance usage and its impact on your bill"; "Conserve Energy". - T&TEC.

Structure of Document

The rest of this document is structured as follows:

Section 2: The Case for Energy Efficiency/Energy Conservation Section 3: State of Energy Efficiency/Energy Conservation Efforts – Trinidad & Tobago Section 4: Energy Efficiency Implementation – Key Considerations Section 5: Proposed Approach for Advancing Energy Efficiency/Energy Conservation in Trinidad and Tobago Section 6: Appendix

Responding to this Document

All persons wishing to comment on this document are invited to submit their comments. Responses should be sent by post, fax or e-mail to:

Executive Director Regulated Industries Commission #37 Wrightson Road Port-of-Spain, Trinidad

 Tel.
 : 1(868) 625-5384; 627-7820; 627-0821; 627-0503

 Fax
 : 1(868) 624-2027

 Email
 : ricoffice@ric.org.tt

 Website
 : www.ric.org.tt

2. THE CASE FOR ENERGY EFFICIENCY/ENERGY CONSERVATION

The management of energy and improving energy efficiency has long been an important issue worldwide. Energy efficiency practices initially began in the 1970's after the world's first oil crisis, and was commonly referred to as "energy conservation efforts". While the concepts of energy efficiency and energy conservation are not synonymous, they both share the common goal of reducing energy consumption. Furthermore, the techniques and approaches employed today by governments worldwide to reduce energy consumption, are largely considered to be a natural evolution of those developed more that forty years ago and EE is recognized as promoting EC.

Energy conservation essentially focuses on reducing the need for energy, often by trying to alter the mindset and behaviour of energy users (e.g. turning off lights and unplugging home appliances when not in use). Whereas, the paradigm underlying energy efficiency stresses that, if energy must be used, its consumption should at least be as productive as possible. Advances in science and technology over the years have resulted in products and services that utilize less energy (e.g. energy-saving compact florescent and led bulbs, smart appliances, and fuel-efficient cars). Energy efficiency essentially increases the 'services' derived from each unit of energy, which is particularly important given that energy demand typically rises with population growth, development and rising incomes.

Beyond reduced energy demand and associated cost savings, energy efficiency improvements can deliver multiple benefits (i.e. economic, social and environmental) to many different stakeholders. Thus, it is becoming increasingly clear that energy efficiency has to be an important consideration when formulating energy policy. All the core imperatives of energy policy, which include reducing energy bills, decarbonisation, air pollution control, energy security, and energy access by all, are better realized with the implementation of robust and holistic energy efficiency policies. As the world transitions to clean energy, efficiency measures can make the transition cheaper, faster and more beneficial across all sectors of our economies. There can be no feasible energy development strategy that is not led by energy efficiency objectives. By offering cost-effective opportunities to avoid new energy supply, energy efficiency is increasingly being recognized as the world's "first fuel". There are many no cost and low cost EE measures that can be easily implemented.

2.1 Global Perspective

Energy efficiency is gaining increasing momentum as it remains at the centre of international policy discussions, including the Paris Agreement and the UN SDG7. As of 2015, 146 countries had some form of energy efficiency policy and 128 countries had at least one energy efficiency target.

The impact of efficiency policies has been significant over the last two decades. It is estimated that globally, efficiency gains since 2000 prevented 12% more energy use than would have otherwise been the case in 2017 (see figure 1). Efficiency gains also prevented both an estimated 12% more in greenhouse gas emissions and 20% more in fossil fuel imports⁷. This is an indicator that energy efficiency has been a major driver for uncoupling energy consumption from economic development.

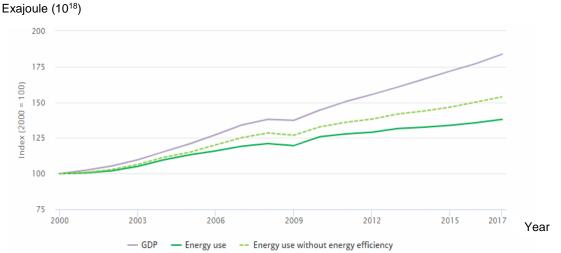


Figure 1: Global Final Energy Use with and Without Energy Efficiency (2000-2017)

Source: International Energy Agency, Energy Efficiency 2018: Analysis and outlooks to 2040

Since 2000, energy efficiency improvements in the world's major economies have offset more than a third of the rise in the demand for energy due to energy-intensive activities⁸. However, the positive impact of energy efficiency policies has been overwhelmed in emerging countries by fast-growing economic activities that boost energy demand. As a result, the percentage growth in

⁷ International Energy Agency Energy Efficiency Report (2018)

⁸ Ibid., pp 13.

energy use has been accelerating, with global energy demand rising by nearly 2% in 2017⁹ (see figure 2). This rise, which is the fastest of this decade, was largely driven by economic growth and changes in consumer behaviour.

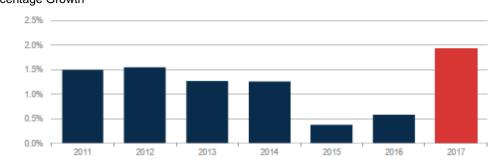


Figure 2: Percentage Change in Global Primary Energy Demand (2011-2017)
Percentage Growth

Source: International Energy Agency, Energy Efficiency 2018: Analysis and outlooks Year

According to the IEA, the world is missing opportunities to improve energy efficiency and today's policies are not delivering the full potential gains that are cost-effective with current technology. Delayed action in implementing energy efficiency measures ends up locking in inefficiencies that will result in much stronger action to be taken in the future. The IEA has projected that if stronger energy efficiency policies were in place in 2017, the world could have saved for that year more than¹⁰:

- 2.2 million barrels of oil per day, if all countries had adopted the best passenger fuel economy standards;
- 16% of industry electricity use, if all countries had adopted the strongest electric standards, and
- USD 20 billion on electricity bills, if everyone had purchased the top 10% most efficient refrigerators.

2.2 Regional Perspective (Latin America and the Caribbean)

The countries in the LA&C region have made progress in energy efficiency over the last two decades, resulting in savings albeit to varying degrees. The pioneers of energy efficiency within

⁹ International Energy Agency Energy Efficiency Report (2018)

¹⁰ International Energy Agency (2019). Energy efficiency 2018. Analysis and outlooks to 2040. Retrieved from https://www.iea.org/efficiency2018/

LA&C, such as, Argentina, Brazil, Chile and Mexico, have made important advances. However, these advances seem insignificant considering the levels of emission reductions needed in the fight against climate change, to which the region is highly vulnerable. Thus, the potential to realise further energy efficiency gains within the region is high.

The Economic Commission for Latin America and the Caribbean (ECLAC) has shown that a number of countries – e.g. Panama, Peru, Uruguay and Venezuela – have implemented specific energy efficiency laws, while others have more general energy transition laws, such as Mexico and some Central American countries. Within the Caribbean Community (CARICOM), the scale of energy efficiency progress has arguably been smaller. Notwithstanding this, Caricom member countries continue to benefit from regional collaborations with various institutions, such as ECLAC, the Organization of Eastern Caribbean States (OECS) Commission and the EU, among others in developing new energy efficient tools, improving energy efficiency in buildings, and establishing a common regional energy efficient strategy respectively.

There has been a greater dependence on fossil fuel imports in the LA&C region due to economic growth that is closely linked to energy consumption. This is of particular concern for many countries in the Caribbean, where electricity prices are generally high as a result of the high cost of the imported fossil fuel used for electricity generation. The energy efficiency performance of the LA&C region in 2012, across key economic sectors is summarized below:¹¹

- *Buildings* this sector accounted for 16% of the total final energy consumption in the LAC in 2012, and is likely to increase with the expansion of urban areas and with further economic growth and improvement in the standard of living.
- Light appliances and Equipment many countries already have mandatory energy labelling schemes for some appliances and equipment, particularly for refrigerators. However, the number of countries with minimum energy performance standards (MEPS) was much lower. The introduction of standards and a transition to more energy efficient refrigerators, air conditioners and electric fans in households in the region could result in annual energy savings of 138 TWh.

¹¹ IEA Energy Efficiency Report (2015).

- *Transport* this sector represented approximately 36% of the total final energy consumption in the region in 2012. Increasing demand for mobility in the region has been causing a number of challenges for transport system planning and infrastructure, especially in Latin American cities. The percentage of freight movement through road transport has been very high compared to other freight transport modes and the purchase of light and heavy duty vehicles is expected to continue to rise, resulting in greater congestion, air pollution and fossil fuel consumption which will affect economic productivity, health and energy security.
- *Industry* this sector, which is a key driver of economic growth, represented 32% of the total final energy consumption in the region in 2012. The most common energy-intensive industries present in the region are agro industry, mining, chemicals, pulp and paper, iron and steel and cement.

2.3 **Opportunities for Efficiency Improvements Globally**

The IEA has developed an Efficient World Scenario (EWS) which is essentially a model of what the world could look like if, between 2019 and 2040, all countries achieved all the economically viable energy efficiency potential that is available. The model projects a world with 20% more people, 60% more building space and double the GDP, all with a **marginal rise** in energy demand. The model further shows that the energy efficiency target of SDG7 would be met. All of the measures implemented in the EWS are cost-effective, based on energy savings alone, and use technologies that are readily available today.

Despite several highly cost-effective investment opportunities in energy efficiency, the global investment in energy efficiency is not on track to achieve the results projected under the EWS¹². The IEA has, therefore, established a strategy which maps out the priority sectors, technologies and policy actions for achieving the full potential benefits of energy efficiency. The opportunities summarized in table 1 represent substantial energy savings that could be unlocked through targeted policy measures, combining regulation, incentives, market-based instruments, information and capacity building measures and other tools.

¹² International Energy Agency Energy Efficiency Report (2018)

C 4		TZ (1)
Sector	Opportunity	Key governmental policy actions
Transport	• Energy demand could stay flat, despite doubling activity levels.	• Improve coverage and strength of transport policies for cars and trucks and non-road modes.
	• Passenger cars and trucks offer two-thirds of potential savings.	• Provide incentives to support uptake and sustainable use of efficient vehicles.
Buildings	• Building space could increase by 60% for no additional energy use.	• Put in place comprehensive efficiency policies, targeting both new and existing building stock and appliances.
	• Space heating, cooling and water heating offers 60% of potential savings.	• Incentives to encourage consumers to adopt high efficiency appliances and undertake deep energy retrofits.
Industry	• Value-added per unit of energy could double.	• Expanded and strengthened standards for key industrial equipment, including electric heat pumps and motors.
	• Less energy-intensive industry offers 70% of potential savings.	• Incentives to encourage the adoption of energy management systems.
Investment	• Investment must immediately double, and double again after 2025.	• Build scale and momentum in financing using programmes and incentives to increase activity.
	• The returns from investment in the Transport sector presents the largest potential.	• Market-based instruments to encourage investment.

Table 1: Summary of the IEA's Strategy

Source: IEA Energy Efficiency 2018. Analysis and Outlooks to 2040

For implementation of the IEA's strategy to be effective, government policies need to be tailored, dynamic and supported. Governments can maximize the effectiveness of energy efficiency policy by enacting ambitious measures, with appropriate follow-up and enforcement. It cannot be stressed enough that governments also have a role in ensuring market readiness to deliver efficiency improvements, and in evolving programmes, using monitoring and evaluation, in order to increase up-take as technology develops and costs fall.

3. STATE OF ENERGY EFFICIENCY/ENERGY CONSERVATION EFFORTS – TRINIDAD & TOBAGO

In Trinidad and Tobago, supply and demand-side energy efficiency options have the potential to reduce energy costs to consumers, by reducing both the quantity and cost of electricity used. The key to reducing the costs of electricity is achieving better utilization of existing assets, deferring the need for new capital expenditure on additional capacity and promoting EE while concurrently replacing assets that are no longer economical to keep in service. Energy efficiency/conservation is not the sole responsibility of any single entity in the provision and use of energy services in Trinidad and Tobago. There are a number of stakeholders which include: the GoRTT through its executing ministries/agencies; the RIC; T&TEC and the consumers.

Presently, the advancement of EE/EC in Trinidad and Tobago is hampered in the following ways:

- Absence of consistent national energy and energy efficiency policies and specific targets;
- Absence of a cohesive institutional structure for the implementation and administration of said policy, inclusive of the appropriate regulatory and legislative frameworks;
- Lack of dedicated financing mechanisms;
- Low electricity pricing that does not reflect the market price of natural gas; and
- Prevailing consumer behavior marked by the high consumption of electricity, energy and natural gas relative to that of other jurisdictions.

Reform within the energy sector is necessary at this time in order to promote the efficient use of the country's natural gas resources, as well as to establish sustainable mechanisms to advance and finance the implementation of EE/EC initiatives. The GORTT has instituted a few incentives designed to encourage the implementation of EE practices in the residential, commercial and industrial sectors. However, the impact of these incentives has not been far reaching due to a number of reasons. While there has also been dissemination of public awareness tips on how to conserve energy through the print and digital media, uptake has been marginal, mainly due to the relatively low price of electricity. Another important factor to consider with respect to the uptake of EE practices is the significance of consumer behaviour. Different studies have been conducted examining the potential impact of behavioural change on the outcome of EE programmes. It has been shown that when more frequent and specific feedback on electricity usage is provided to

consumers, there is a greater level of application of EE practices¹³. On a positive note, it may be anticipated that the impact of the rebound effect ¹⁴ for the residential class of customers in Trinidad and Tobago could possibly be lower than what has been observed in other jurisdictions due to the fact that electricity consumption levels are already high.

In the Trinidad and Tobago Sustainable Energy 2021/2030 Roadmap (TTSER 2021/2030) it was quoted that a 2008 IDB study had indicated that Trinidad and Tobago could save the equivalent of 980 GWh of electricity over the period 2008 – 2018, if EE across all sectors was improved by 10% during that time frame. It was estimated that the cost of implementation of EE measures would be approximately USD 115 million as opposed to an estimated capital expenditure (Capex) cost of USD 365 million to set up additional gas fired open cycle generation plants to meet that demand. However, without the enabling environment in place for the coordinated and large scale implementation of EE/EC measures, this projection in energy saving was not achieved.

3.1 Policy Framework

Over the years, the GoRTT has formulated environmental policies, such as, the "National Environmental Policy" (2018) and the "National Climate Change Policy" (2011). These policies have articulated the need for the conservation and efficient use of the country's resources. Subsequently, the "Framework for Development of a Renewable Energy Policy for Trinidad and Tobago" (2011) identified that EE and EC considerations are essential elements of RE policy implementation while the "Medium Term Policy Framework 2011-2014" (2011) outlined, in greater detail, specific EE/EC measures that should be employed in different sub-sectors of the Energy sector. More recently, the "Strategy for Reduction of Carbon Emissions in Trinidad and Tobago, 2040" (2015) also outlined a number of EE/EC measures that should be implemented. However, the lack of an explicit EE policy framework certainly hinders the country's progress in seeking the most efficient use of existing resources to support economic growth along with a possible reduction in energy costs.

¹³ Carrie Armel "Behavior & Energy" 2008. Standford University's Precourt Institute of Energy Efficiency.
¹⁴ A behavioral response to the reduction in energy costs caused by an improvement in technical efficiency: as the cost of using energy is reduced due to efficiency improvements, there is the tendency for longer periods of utilization of energy efficient appliances, thereby offsetting the energy savings made possible by the efficiency improvements.

3.2 Institutional Structure

The Ministry of Energy and Energy Industries (MEEI) is the principal ministry responsible for coordinating energy, EE and renewable energy (RE) activities in Trinidad and Tobago. It has formed a number of committees to address various issues/matters related to EE and has encouraged the participation of various stakeholders, such as, other government agencies, regulator, utility, private sector companies and non-governmental organizations (NGOs) on these committees. However, the research presented in section four will show that the formation of a dedicated agency to champion energy efficiency and/or renewable energy rather than having an energy ministry undertake this responsibility as part of its portfolio has been a more successful way for advancing the EE/EC agenda in other jurisdictions.

As the economic regulator for the water and electricity sectors, the RIC regulates tariffs and charges. The Regulated Industries Commission Act, 1998 (the Act), requires the RIC to consider regulatory principles and objectives, relevant to efficiency, in the course of its duties, including:

- financial viability and sustainability of the service providers;
- maximum efficiency in the use and allocation of resources to ensure as far as is reasonably practicable, that services are reliable and provided at the lowest possible cost;
- the impact on customers and the public interest; and
- the national environmental policy.

The above objectives broadly point to the need to consider the most efficient means of consuming electricity and the benefit of delaying the need for additional electricity generation, least cost planning and pricing policies that protect the environment. The RIC has focused on mechanisms aimed at incentivising the service provider to undertake specific activities to improve efficiency. In making its Final Determination (Rates and Miscellaneous Charges) for the Electricity Transmission and Distribution Sector in 2006, the RIC required that T&TEC consider price related DSM techniques, such as, rate restructuring and load shifting and non-price related DSM techniques, such as, promoting EE appliance usage and consumer education programmes.

T&TEC is the sole transmitter and distributor of electricity in Trinidad and Tobago. Due to the extent of its responsibilities and the authority granted under legislation it also purchases the natural gas used by the independent power producers (IPPs) to generate electricity.

3.3 Legislation and Regulations

There is currently no tangible enabling environment for the uptake of EE/EC in Trinidad and Tobago. The potential benefit of EE/EC can only be realized with the establishment of an overarching legislative framework in conjunction with mandatory EE standards formulated from the directives of an EE policy. The Trinidad and Tobago Bureau of Standards (TTBS) is presently developing national EE standards for lighting and appliances. The completion of this exercise combined with the labeling of the EE ratings of household appliances and equipment is an important step towards the successful implementation of EE initiatives. The TTBS is a member of the Regional Project Team (RPT) established to develop a Regional Energy Efficiency Building Code (REEBC). The REEBC is expected to address all of the aspects of energy use in buildings which comprise of, but are not limited to: thermal performance requirements for walls, roofs and windows; day lighting, lamps and luminaire performance; energy performance of chillers and air distribution systems; the electrical wiring system; solar water heating; appliances; renewable energy; zoning of buildings, climate classification and building energy management systems. The adoption and enforcement of a ratified REEBC will be a major driver for the integration of EE design in newly constructed and renovated buildings.

3.4 Financial and Fiscal Incentives

The current financial and fiscal incentive framework is limited and has not been fully implemented. At present, the fiscal incentive for residential customers is a 25% tax credit that can be claimed on the cost of acquiring solar water heating installations with the maximum limit set at TTD 10,000. In the case of commercial, light and heavy industrial companies there is a 150% Tax Allowance incentive for the cost of their EE investments once the company achieves at least a 15% reduction in their energy consumption after implementation of an EE programme. The commercial consumers are required to engage Energy Service Companies (ESCOs) to identify their energy savings potential and implement energy savings projects on their behalf. However, the drawback with this incentive mechanism is the fact that the framework to certify and administrate ESCOs has not been established by the GoRTT. The ESCOs present cannot make any recommendation for the award of the tax incentives. A Sustainable Energy Policy (SEP) has to be implemented and will have to treat with broader incentives and regulations in order to better incentivize the

implementation of EE initiatives for both the supply and demand of electricity sectors in Trinidad and Tobago.

3.5 Potential for the uptake of EE/EC with respect to Customer Class

The local electricity sector has, thus far, largely relied on supply-side options to meet growing demand rather than engaging in EE options to control the rate of growth. Part of the growth in demand can be attributed to the wasteful consumption of electricity arising from relatively low electricity rates. Ultimately, demand reduction would depend on end users making informed decisions and thus changing their behavioural patterns. To bring about such a change, it may become necessary to employ a number of different mechanisms to encourage or stimulate demand reduction, such as:

- establishing mandatory performance codes and minimum standards applied to appliances and equipment and the specification of a minimum level of energy performance. Equipment and appliances not meeting minimum standards should not be sold;
- rewarding energy efficiency practices through economically efficient pricing (pricing energy to reflect the costs of supply makes the opportunity costs and reward for energy efficiency clear to all);
- promoting public awareness through extensive public education campaigns and programmes; and
- providing incentives to support the development and use of innovative technologies.

Energy efficiency practices can be undertaken by all classes of consumers, such as, residential, non-residential and industrial. The non-residential class of customers can be broken down into two groups with distinct outlooks with respect to energy efficiency; private business enterprises inclusive of the service industries (**Commercial**), and public and (**State Enterprises**). Industrial customers can also be distinctly classified as either small or large industrial customers. Therefore, the different consumer groupings in Trinidad and Tobago to be discussed within the context of this paper will be:

• Residential

- State Enterprises
- Commercial/ Tourism/ Small Industrial
- Large Industrial

On the basis of the analysis presented in the TTSER 2021/2030, the residential sector stands to amass the highest amount in aggregate energy savings from the use of the energy efficient technologies in the areas of lighting, air-conditioning and household appliance use. Energy savings could amount to 930 GWh compared to 10 GWh for hotels and 33 GWh for industrial consumers. The Commercial/State Enterprises sectors have the potential to achieve higher levels of energy efficiency in the areas of lighting, air-conditioning, motors, and cooling/heating. The Small Industrial sector should benefit by upgrading their lighting and motor equipment.

Residential Consumers

EE in the residential sector can include a range of options such as the replacement of incandescent lamps with compact fluorescent lamps and leds, replacement of less efficient appliances with more efficient models, use of efficient electrical water heaters showerhead/ tank, etc. Despite the benefits of reduced energy costs as a result of investing in EE technologies, there are many impediments/barriers for success, such as, the upfront costs and the lack of public awareness/information on the benefits of EE/EC. In the TTSER 2021/2030 it was projected that USD 413 million in Capex could result in an aggregate energy savings of 930 GWh. The following are some EE measures that could have a fair chance of success among the residential class of customers:

• efficient lighting

efficient water heating

• efficient appliances

• efficient cooling of buildings

Commercial/Tourism and Small Industrial Consumers

In these sectors, the main load arises from the use of lighting, and heating, ventilation, and air conditioning (HVAC) systems. The types of EE measures that redound in savings include the use of high efficiency motors and fans, lighting upgrades and upgrades of electrical office equipment. The engagement of ESCOs by these consumer groups to identify savings potentials and implement energy saving projects should materialize once tangible incentives, such as, the 150% tax allowance proposed by the GoRTT, can be accessed by those consumers that implement EE measures.

State Enterprises

The public sector's energy demand in most countries is usually a significant percentage of the commercial demand. Thus, the potential for the integration of EE initiatives is higher within this sector due to the government's capacity and capability to implement the necessary measures. Publicizing any positive outcomes of EE practices in the public sector may have a motivating effect in stimulating consumers in other sectors to implement proven measures. The potential for energy savings varies among different public sector activities. Available cost savings measures include both simple, low cost actions, such as installing efficient lighting, turning off lights when spaces are not in use and more complex and time-consuming improvements in building retrofits, and other infrastructure systems. No position has been articulated with respect to implementing EE initiatives within the office spaces utilized by governmental agencies or the large scale housing developments constructed under the GoRTT's housing initiative. The link between water and energy presents the climate change community with a valuable opportunity to better manage two of the world's most valuable resources. Hence the production and distribution efficiencies of the state run water utility should be optimized to ensure that minimal energy is used for portable water that does not reach consumers.

Large Industrial Consumers

Energy efficiency has been an area of concern for these consumers. This sector can further benefit from the accurate monitoring and reporting of the EE efforts being undertaken. The greatest gains that can be achieved through improved EE in the industrial sector will arise from the use of:

- high efficiency motors and variable speed drive systems;
- improved process heating controls; and
- energy efficient lamps and ballasts.

4. ENERGY EFFICIENCY IMPLEMENTATION – KEY CONSIDERATIONS

The circumstances which hinder the implementation of a comprehensive strategy for the effective roll-out of EE/EC are not unique to Trinidad and Tobago. In many countries, the implementation of EE faces a number of challenges/barriers, the most crucial of which include: no formal EE policies or the establishment of poorly drafted EE policy; weak institutional structure to determine the best suite of EE programmes and activities; inadequate support and financing for programmes and low technical capacity at many levels. In order to fully benefit from the implementation of a national EE strategy, countries like Trinidad and Tobago must address their deficiencies in the areas highlighted above. Within this context it is perhaps useful to discuss the various approaches adopted worldwide to address deficiencies in policy and implementation before proposing an approach that is appropriate for Trinidad and Tobago.

Broadly, countries can harness the tremendous opportunity that exists for the uptake of EE measures and technologies. This can be achieved by committing to good governance arrangements supported by an enabling policy framework which is data driven. This type of environment will facilitate efficient investment decisions which can positively impact EE/EC initiatives. It is also useful for countries to adopt EE policy to sufficiently address their respective development needs, inclusive of the vision for the local energy sector and relevant sustainability considerations. In addition, cross-sectoral EE policies usually lay the foundation for the energy utility policies and operational policies for the residential, transport and business sectors. Key EE measures are then designed for each sector. The implementation of a sound institutional structure will ensure proper collaboration/coordination between important stakeholders, independence and flexibility in decision-making and the provision of adequate technical and financial resources. The following steps are critical when designing or modifying institutional frameworks to meet a country's overarching EE policy goals and enable its policy framework¹⁵:

- Define the country context and the need for institutional structure for EE implementation;
- Define the specific objectives and or goals for the EE agency;
- Define the major consuming sectors to be addressed by the agency;

¹⁵ World Bank Institutional Frameworks and Policies for Energy Efficiency Implementation (2006)

- Define the major barriers;
- Assess the existing institutional structure(s);
- Define the types of "mechanism" needed;
- Determine the potential funding sources;
- Define the need for a new or modified institutional framework;
- Assess the legislative or other mechanisms needed;
- Learn from the experience of other countries; and
- Develop the strategy and plan for establishing the new or modified institutional framework.

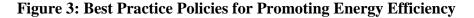
4.1 Best Policy Practices

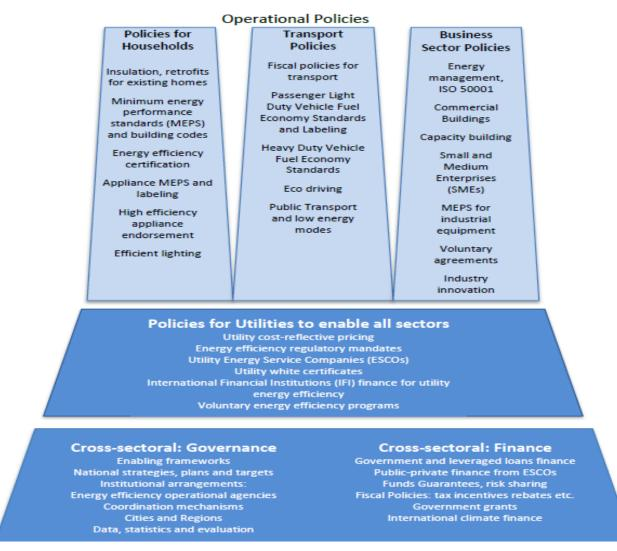
A number of agencies have reviewed and collated information on the progress made with respect to EE policies, and have developed a number of EE policy recommendations to provide a useful portfolio of cost effective options for countries to consider in the context of their economies. In identifying best policy practices for promoting EE, policy evaluations should focus on the following four (4) key attributes:¹⁶

- i. **Significant outcomes**. An ability to contribute to a large energy demand reduction and significant multiple benefits. Best practices are those policies that have demonstrated that they produce or are essential to delivering significant quantifiable results;
- ii. **Complementarity**, synergies and integration attributes enable an easy fit with other national, regional and international efforts, ensuring ease of implementation and a supportive complementarity with other policies;
- iii. **Political alignment**, governance and accountability attributes help ensure policies are politically palatable and are likely to work and persist in multi-layer governance frameworks where national, regional and local governance influence effectiveness of policies and enable outcomes; and
- iv. **Marketability** and market impact ensure polices can and will work in the global and local markets that supply energy efficient technologies, are attractive to decision makers, and are likely to attract investment finance.

¹⁶ Best Policy Practices for Promoting Energy Efficiency (2015). United Nations Economic Commission for Europe.

Figure 3 presents a policy mix¹⁷ of best practice policies for promoting energy efficiency. The design of this policy mix is hierarchal, with cross-sectoral policies as the foundations for energy utility policies and operational policies in the residential, transport and business sectors. Governments implementing these best policy practices have been rewarded with high rates of return from lower energy costs, reduced health costs due to better living conditions, improved productivity for businesses, and improved access to energy, over the past two decades. However, an enabling framework of governance and financial policies remains the key challenge in most countries.





Source: United Nations Economic Commission for Europe. Best Policy Practices for Promoting Energy Efficiency (2015).

¹⁷ A combination of policy instruments aimed at the achievement of a national target.

4.2 Institutional Frameworks

Institutional frameworks should broadly include enabling mechanisms (e.g. laws or decrees), oversight of government policy strategies, EE implementation, for example, program design and administration, goods and services delivery, and results monitoring. With respect to EE implementation, developing an institutional structure that is capable of helping achieve desired EE goals or targets, well suited to the market and prevailing economic conditions, and acceptable to stakeholders is an important input to a successful outcome¹⁸. While the institutional framework provides the basis for interventions designed to overcome market, economic, and technical barriers, it should also reflect the unique economic, technical, governmental, and political characteristics and capacities of a particular country. The framework can also comprise of either new or existing organizations in either the public or private sector or involving public–private partnerships.

The main elements of institutional models and practices that have proved to be effective in promoting EE investments, particularly in the end-use (industry, buildings, residential) consuming sectors are summarized in table 2.¹⁹ Seven distinct institutional models, ranging from government agencies to privately owned entities have been distiguished. Notably, governments have been moving away from the broad-based national energy agencies (Model 1) to the more specialized agencies focused on EE and related clean energy investments (Models 2 and 3). However, adequate dedicated funding needs to be assured. Independent statutory authorities (Model 4) or government owned corporations (Model 5) have been formed more recently. To a smaller extent, there have also been a few public-private partnerships (Model 6) and non-governmental implementation frameworks (Model 7). It is noted that the range of policies and programs does not vary much for the different institutional models.

Model	Description	Advantages	Limitations
1	Government Agency	- Greater credibility with	- EE may get low priority in
	with broad-based	stakeholders	funding and activities
	energy responsibilities	- Larger resource availability	- EE function may become
		- Greater leverage in obtaining	secondary to broader energy
		government funds	priorities

Table 2: Comparison of Institutional Models for Energy Efficiency Implementation

¹⁸ An Analytical Compendium of Institutional Frameworks for Energy Efficiency Implementation (2008). World Bank Energy Sector Management Assistance Program.

¹⁹ World Bank Institutional Frameworks and Policies for Energy Efficiency Implementation (2006)

Model	Description	Advantages	Limitations
	Examples present in	- Ability to obtain funds for EE	- Slower & cumbersome
	USA, Denmark,	programs	decision-making
	Thailand, China.		- Difficulty in retaining staff
2	Government Agency	- Agency focus consistent with	- Smaller size provides less
	focusing on	EE	leverage
	EE/RE/SE/GCC	- Commonality of goals,	- Potentially decreased emphasis
		functions, etc. within agency	on EE because RE
		- Easier to attract dedicated staff	is preferred due to its more
	F	- Combining EE & RE provides	tangible and high capital
	Examples present in	greater leverage in obtaining	intensity
	France, Sweden, Mexico, Brazil.	funding, staff & other resources	- EE may not get adequate attention from top management
3	Government Agency	- Focus entirely on EE; staff	- Agency likely to be located
5	focusing entirely on EE	dedicated to EE	in a larger organization, with a
	focusing entirely on EE	- Ability to design an EE program	focus other than EE
		better	- Without an aggressive and
	Examples present in	- With dynamic management,	dedicated top management,
	New Zealand, India,	agency can leverage funds	agency may not be successful in
	Japan, South Africa.	- Possible leveraging of other	obtaining resources
	• /	resources	C
4	Independent Statutory	- Independence facilitates	- Agency may not be viewed
	Authority focusing on	operation	as "mainstream" by
	EE and RE/SE	- Can obtain external advice	stakeholders
		(and possibly funding)	- May not have sufficient
	Examples present in	- More rapid and flexible	leverage for obtaining
	U.K., Ireland, Greece,	decision-making	increased funding
	Nova Scotia in		- May be difficult to change
	Canada.		scope of activities and
5	Indonen dent	- Focus on EE leads to better	budget
5	Independent Corporation owned by		- May be more difficult to obtain government funding
	the Government	program design - Independence allows greater	(unless allocated in the official
	the Government	freedom and flexibility in	budget)
	Examples present in	decisions	- Board is generally appointed by
	Korea, Finland,	- Flexibility to obtain external	Government and needs to be
	Norway.	inputs and funds	carefully selected to represent
	- · · · · · · ·		the relevant stakeholders
6	Public/Private	- Flexibility in obtaining private	- Potential conflicts between
	Partnership	sector inputs (and possibly	public and private perspectives
		funding)	- May be more difficult to
		- Independence allows greater	obtain government. funding
	Examples present in	freedom and flexibility in	(unless allocated in the official
	Poland, Germany.	decisions	budget)
7	Non-Governmental	- Greater credibility with some	- More difficult to obtain
	Organization (NGO)	stakeholders	government funding
		- EE focus allows better program	- Difficult to take on a
		design	greater role in implementation
			- Some stakeholders may
			find the NGO not credible

Model	Description	Advantages	Limitations
	Examples present in	- Independence allows greater	
	Austria, Croatia.	freedom and flexibility in	
		decisions	
		- Flexibility to obtain external	
		inputs and funding	

Source: World Bank Institutional Frameworks and Policies for Energy Efficiency Implementation (2006)

4.3 Energy Efficiency Policy Setting

Governments can choose from a range of policy instruments to foster EE improvements and reduce energy consumption, including market-based instruments, financial incentives, regulatory measures, information and feedback, and non-regulatory measures as shown in table 3. These policy instruments are commonly implemented in a policy mix, i.e. a combination of instruments aimed at the achievement of a national target. The development of a given policy mix is based on different rationales specific to the prevailing environment a country faces with respect to issues, such as, economic development, energy availability, resource planning and energy security. The policy implementation framework should ensure:

- effective governance (define the institutional structure), accountabilities and resourcing;
- complementarity with other infrastructure and energy policies;
- that utilities support and complement energy efficiency policies;
- an active process of performance evaluation; and
- timely review and refinement of policies.

Policy Instrument	Examples	Strengths & Weaknesses
Market-based Instruments	Energy taxes	Environmental taxes and tradable permits enable
When the energy price does not		external costs to be internalised and the energy price
correspond to its real marginal		effect can give a direct incentive for cost effective
costs, i.e. external costs are not		energy savings, efficiency improvements and
internalised, the adoption of		technological change. Furthermore, taxes and
energy efficiency and saving	Tradable emission	auctioned permits create a governmental revenue,
measures is disincentivized ²⁰ .	permits ²¹	and thereby the possibility for a double dividend.
Market-based instruments address	permits	However, low price elasticities and the regressive
this problem by adding the		nature of environmental taxes may negatively
external costs to the energy price		impact effectiveness and feasibility respectively.
and thereby incentivising energy		Finally, taxes are politically unpopular because of
		the visible effect on income distribution.

Table 3: Policy Instruments Promoting Energy Efficiency and Savings at End-Use Level

²⁰ Where electricity prices are subsidized, cost reflective pricing and energy price subsidy reform would also be a key policy measure.

²¹ Tradable emission permits target emission reductions and are defined as an indirect energy efficiency policy.

Policy Instrument	Examples	Strengths & Weaknesses	
efficiency and savings based on market mechanisms.	Energy efficiency obligations/(Tradable) White Certificate (TWC) schemes ²²	Address multiple market failures through a combination of market-based, regulatory, financial and information measures. Administrative costs, especially with tradable certificates, are high and to date a burden for implementation of the scheme.	
Financial incentives These address the issue of high investment costs that pose a potential barrier for energy efficiency improvements, and are	Subsidies (including direct subsidies, tax rebates, grants)	By reducing initial investment costs financial barriers to energy efficiency are addressed. Subsidies are socially and politically popular as long as the financing issue is factored out. Their potential to stimulate energy efficiency investment seems to	
intended to motivate energy efficiency investment through subsidies and access to capital measures	Access to capital measures (e.g. grants and loans)	be larger compared to an equivalent price increase through taxes or tradable permits, a behavioural economics issue. However, the free-rider problem and a potential rebound effect may reduce the instrument's effectiveness.	
Regulatory Measures Within energy efficiency policy, these translate into codes and standards. Thus, they typically incentivize producers to supply energy efficient options and encourage consumers to reduce their energy consumption by installing or purchasing a particular product. Having this impact on decision making regulatory measures address information failures, bounded by rationality and principal agent problems.	Codes and standards, e.g. building codes or energy performance standards.	Regulatory measures address information failures, principal agent problems and bounded rationality, and accelerate technology diffusion. They are typically translated into legally binding energy efficiency requirements and have a high potential to improve energy efficiency. Due to their relatively easy implementation, codes and standards are popular instruments. However, the instruments' rigidity may lead to high implementation costs. When technology advances fast, standards may deter rather than promote technological progress.	
Information and Feedback Suboptimal investments in energy efficiency can occur due to	Information (Certificates/labels and audits)	Information and feedback measures address incomplete or asymmetric information as well as behavioural failures, such as bounded rationality.	
information problems and behavioural failures. This can be addressed using information, certificates, labels and audits, or feedback measures ²³ .	Feedback (e.g. smart metering, informative billing)	Information is not intrusive and therefore socially and politically popular. However, the effectiveness of information is uncertain.	
Non-regulatory Measures These refer to voluntary (or negotiated) agreements (VA), which are tailor-made negotiated	Voluntary (or negotiated) agreements (VA)	VAs may allow the regulator to set requirements that would have been infeasible with regulation, because VAs are more acceptable by industry. When	

²² Energy efficiency obligations or white certificate schemes exist in various ways; thus, there is no consistent definition on the instrument's incentive mechanism. In general, efficiency obligations set an energy savings target on energy companies (e.g. suppliers or distributors), who get a certificate for energy saving achievements, which can potentially be traded among the obliged.
²³ Certificates and labels indicate a product's/ building's level of energy efficiency; energy audits indicate cost-

²³ Certificates and labels indicate a product's/ building's level of energy efficiency; energy audits indicate costeffective energy efficiency measures and the saving potential; whereas feedback measures reveal consumers' energy use, e.g. through smart meters that provide detailed and frequent information on energy consumption or bills with comparative data.

Policy Instrument	Examples	Strengths & Weaknesses
covenants between the public		these requirements are beyond business as usual, the
authorities and individual firms or		agreement is potentially effective.
groups of firms which include		However, this demands negotiations between the
targets and timetables for action		agreement parties and a well-functioning
aimed at improving energy		institutional framework which is demanding for both
efficiency or reducing GHG		parties.
emissions and define rewards and		
penalties. VAs primarily target		
industries as an end-use sector.		

Source: Information Compiled from Energy Efficiency Policy: A Review of Instruments and Potential Interaction Effects (2017)

When multiple instruments all aiming at a reduction in energy consumption are implemented simultaneously, interactions between them are inevitable. As the number of implemented instruments increase, so does the incidence of interactions between them. Such interactions may be complementary and mutually reinforcing or there may be a risk of overlapping policies and mitigating effects between combinations of policy instruments. Instruments that enforce a certain target of energy efficiency or savings, as performance standards and energy efficiency obligations, are more likely to cause a mitigating interaction with other instruments, as they do not increase effectiveness when implemented in combination. Conversely, instruments that provide flexibility regarding how a sector or target group responds to a certain instrument, e.g. energy taxes or information measures, are more likely to have a reinforcing effect in combination (see table 4).

Instrument Combination	Mitigating ²⁴	Reinforcing ²⁵
Energy tax and performance standard	\checkmark	
Energy tax and subsidies	\checkmark	\checkmark
Energy tax and energy efficiency obligation/TWC, financial incentives, regulation, voluntary agreements, energy labelling schemes		\checkmark
Energy efficiency obligation/TWC and financial incentive	\checkmark	\checkmark
Energy efficiency obligation/TWC and voluntary agreement	\checkmark	
Financial incentives and performance standard	\checkmark	
Subsidies and access to capital measures	\checkmark	
Information measures and all other instruments		\checkmark

Table 4: Interaction Effects Between Combinations of Energy Efficiency Policies

Source: Energy Efficiency Policy: A Review of Instruments and Potential Interaction Effects (2017)

²⁴ An instrument combination is mitigating or overlapping when the instruments' combined saving effect is less than the sum of the saving effects these measures would achieve stand-alone.

²⁵ When the combined effect is larger, the combination is reinforcing or complementary.

5. PROPOSED APPROACH FOR ADVANCING ENERGY EFFICIENCY/ENERGY CONSERVATION IN TRINIDAD AND TOBAGO

Any proposal for the widespread rollout of EE throughout Trinidad and Tobago will clearly face several challenges. These challenges can be fundamentally addressed by improving the institutional framework as it relates to EE. This will entail the development and enactment of legislation and regulations addressing energy efficiency and building the technical and resource capacities of key institutions and other stakeholders. A focused and holistic approach to advancing EE is needed, with the full involvement of all stakeholders and significantly improved coordination across the relevant sectors. In this regard, the proposed approach is to address the following major challenges which were identified in section 3, which will require the recommended actions to be undertaken by the GoRTT, the RIC and T&TEC.

Challenge:	Absence of consistent energy and energy efficiency policies and specific targets.
Approach:	Formulation of Policy and Mandate by the GoRTT to create the required enabling environment.

Actions by GoRTT:

- **1.** Establish Energy Efficiency/Energy Conservation policy. [This policy should be aligned with international commitments, such as, the Paris Agreement ratified in February 2018.]
- 2. Establish national EE and Energy Intensity targets based on the estimated reduction to current electricity consumption levels of the various consumer classes modeled after successful implementation schemes in other jurisdictions.
- **3.** Establish EE targets for the transport, residential and business/industrial sectors based on the national targets. [Achievement of the targets should be on a phased basis.]

Challenge: Absence of a cohesive institutional structure for the implementation and administration of EE policy, inclusive of the appropriate regulatory and legislative frameworks. Approach: Establishment of Governance Frameworks by the GoRTT along with supporting activities on the part of the RIC and T&TEC.

Actions by GoRTT:

- 1. Assess the current institutional structure with respect to the national EE objectives. Identify the shortcomings and successes to inform the revision of the institutional, legislative and regulatory frameworks. [Figure 4 shows the current institutional structure that will benefit by the creation of a RE/EE Agency.]
- Review relevant legislation which pertain to electricity generation, such as, the T&TEC and RIC Acts to address any legislative issues and new legislation arising from the adoption of EE/EC practices.
- **3.** Consider the establishment of a government agency with combined focus on EE/EC/RE. This agency could serve as an effective institution²⁶ with the key role of executing government policies and strategies through the coordination of EE/EC/RE policies and programmes, including programme design, administration, management, monitoring, and evaluation. It can also serve as the repository for EE information, statistics and data. The combined focus on EE/EC/RE will provide greater leverage in obtaining funding, staffing and other resources.

Actions by RIC:

- 1. Conduct Regulatory Impact Assessments of the impact of proposed EE/EC initiatives/targets and smart grid investments in order to balance the fundamental goals of affordability, cost recovery (for sustainable utility operations), and fairness of regulatory objectives specified in legislative frameworks.
- 2. Examine proposed utility-based EE initiatives to ensure that financial outlays are prudent and effective, and include all investments for distributed resources (DR) and EE measures as negative revenue in calculating the regulated revenue of the utility.

Actions by T&TEC:

1. Conduct comprehensive Integrated Resource Planning by applying planning frameworks that integrate demand-side efficiency measures into the assessment of overall strategic scenarios to meet electricity-related energy service needs for Trinidad and Tobago.

²⁶ The agency's role should be one that takes lead in promoting, supporting, and facilitating the creation of the enabling environment for key stakeholders to execute activities in order to have the best impacts on the local economy, society, and the environment.

Challenge: Lack of dedicated financing mechanisms.

Approach: Formulation of Appropriate Financing Mechanisms by the GoRTT.

Actions by GoRTT:

- 1. Establish a "Energy Efficiency Fund (EEF)" with the objective of providing financing for the implementation of EE programmes and encouraging EE initiatives among a wide range of stakeholders, including government, equipment suppliers and the building industry. The monies for the fund can be sourced from the government (a specific RE/EE tax can be considered), in addition to grants and loans from multilateral development banks.
- **2.** Examine and institute direct (rebates) or indirect (subsidies) public benefits funding mechanisms commensurate with the achievable potential for cost-effective energy efficiency.
- **3.** Examine the ability of ESCOs to enter into EE investment transactions with clients. ESCOs may seek financing for the EE investments in the client's facilities and recoup payment through the energy savings achieved from the investments. Also consider the formulation of an agency to coordinate the investment financing and equipment procurement for local EE projects that are implemented and performance guaranteed by certified ESCOs.

Challenge: Prevailing consumer behavior marked by the high consumption of electricity, energy and natural gas relative to that of other jurisdictions.

Approach: Modification of consumer behaviour through the coordinated efforts of the GoRTT, the RIC and T&TEC.

Actions by GoRTT:

- **1.** Ensure that the natural gas used in the production of electricity is priced at the prevailing market rates.
- 2. Conduct the transition in pricing on a phased basis with a commitment to a firm timeline.
- **3.** Adjust electricity tariffs in quick succession based on adjustments in the price of natural gas. Until the true cost of electricity is realized, the motivation to implement EE measures will be low and the level of incentives needed will be artificially high.
- **4.** Promote EE initiatives through import restrictions, tax deductions on energy efficient appliances and trade-in programmes.
- **5.** Establish time frames and provide the resources for the relevant agencies to develop EE standards and issue EE labels on locally distributed household, water heating, heating, ventilation, and air conditioning (HVAC) appliances and buildings.

6. Implement a comprehensive public awareness campaign on energy efficiency and energy conservation practices. This will support other initiatives by providing pertinent information to customers in order to fully appreciate the impact of behavioral change with respect to the use of energy efficient technologies and energy conservation measures in reducing their electricity bills. The public awareness campaign should also target the commercial building sector by identifying and providing demonstrations and training programmes on applicable technology and design modifications, that can be used to improve the energy efficiency of newly constructed or renovated buildings.

Actions by RIC:

1. Review rate-making frameworks and rate design so that prices signal the value to consumers and society of efficiency in the consumption of electricity.

Actions by T&TEC:

- Adjust all electricity billing cycles from a bi-monthly to a monthly period in order to provide T&TEC's customers with a better appreciation of the cost of their monthly energy use rates. Allow for customers to access their consumption data in real-time to assist with demand management efforts.
- 2. Explore the feasibility of a demand side-management programme, structured around the existing AMI, aimed at modifying the pattern of electrical consumption across all of the consumption sectors.

Figure 4 depicts a cohesive institutional structure for the implementation and administration of EE/EC policy, which entails the coordinated efforts of various stakeholders in the energy sector. The level of involvement of all identified stakeholders can be distinguished as primary or secondary, with respect to the execution of the principal requirements of an EE implementation strategy. In figure 4, it is also shown that the GoRTT through the relevant ministries will have primary responsibility for developing policy with significant input from the regulator and the utility. The proposed addition/inclusion of a government agency that focuses on EE/EC/RE to the institutional structure offers clear benefits – as this agency would serve as the primary stakeholder in many areas in the implementation of a comprehensive EE strategy for the country.

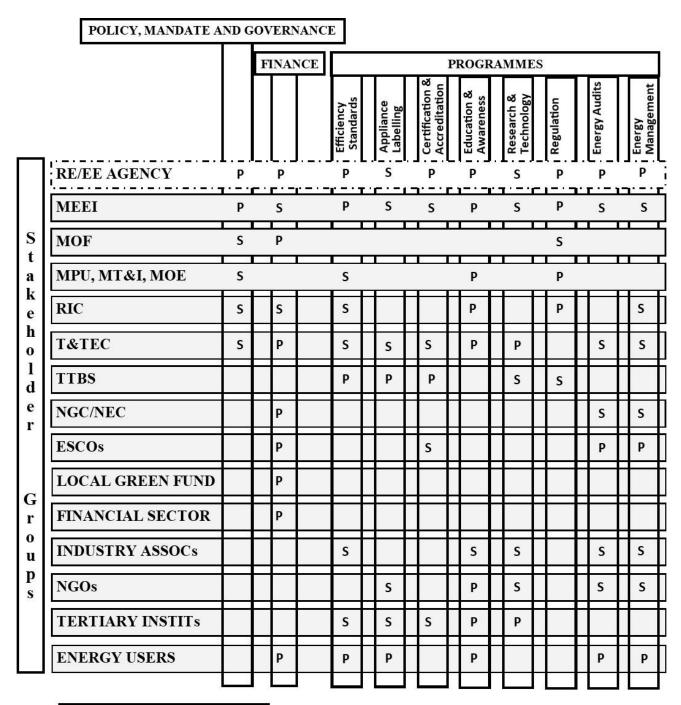
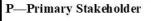


Figure 4: Proposed Stakeholder responsibilities under a coordinated approach to EE Implementation.



—Secondary Stakeholder

Proposed

••••••••••••

6. APPENDIX

Policy types	Best Practice Policies		Exemplars
U U E	Enabling frameworks	-	EU Energy Efficiency Directive (2012).
		-	Belarus. The Law of the Republic of Belarus on Energy
			Conservation July 15 1998 No. 190-3.
	National strategies, plans and	-	EU NEEAP. The EU Energy Efficiency Directive
	targets	-	Belarus (b). The Republican Programme on Energy
	6		Conservation for 2011-2015
		-	Estonia NEEAP
Cross-sectoral: Governance	Institutional arrangements:	-	Natural Resources Canada Energy Efficiency Office.
	Energy efficiency operational	-	Korea KEMCO. Korean Energy Management Corporation
	agencies		(KEMCO)
	Coordination mechanisms	-	United States DoE – State Energy Program (SEP)
		-	Switzerland Swiss Energy
	Public sector energy	-	PEEREA. Energy Efficiency in the Public Sector
	efficiency: Cities and Regions	-	ESMAP Tool for Rapid Assessment of City Energy (TRACE)
	Data, statistics and evaluation	-	Energy Management Information System (EMIS)
		-	Canada Office of Energy Efficiency. Statistics and Analysis.
		-	New Zealand's Domain Plan for Energy Statistics
		-	IEA Energy Statistics Manuals and data resources.
	Government and international	-	Germany KfW. The German "KfW programme"
	financial institutions (IFI)	-	EBRD Sustainable Energy Financing Facilities (SEFF)
	leveraged loans finance:	-	China Energy Efficiency Financing Programme (CHEEF)
	Dedicated credit lines	-	Thailand. Energy Efficiency Revolving Fund (EERF) scheme
			(2002)
		-	Green for Growth Fund (GGF)
	Public-private finance	-	United States. Utility and public sector programmes for
	including		educational, health and government facilities
Cross-sectoral:	ESCOs	-	Czech Republic. Energy performance contracting
Finance	Funds Guarantees, risk	-	Commercializing Energy Efficiency finance (CEEF)
	sharing		
	Fiscal Policies: tax incentives,	-	Italy. Energy Efficiency Tax Rebate Programme (2007-2013)
	rebates		
	Government grants	-	UK Warm Front. United Kingdom government grants (2002-2012)
			2013)
	International climate finance	-	Climate Investment Funds (2008)
	and	-	Estonia has "earmarked" revenues of the sales of "unspent"
	carbon finance		Joint Implementation (JI) quotas of Assigned Amount Units
			(AAUs) for energy efficiency
	Utility cost-reflective pricing and	-	Germany. Domestic hard coal producer support of EUR 5 billion was 0.3% of GDP in 1999.
	energy price subsidy reform		Indonesia. fuel subsidies (2014)
	Energy efficiency regulatory	-	United States. United States investment in ratepayer funded
	Mandates	–	energy efficiency Projects in 2011.
Policies for	Windates	_	United States. The California Public Utilities Commission
Utilities			policy rules and related reference documents energy efficiency
C united			programmes funded by ratepayers in California.
		_	Vermont, United States. Recent analysis of Efficiency
			Vermont, Onited States. Recent analysis of Enfectency
		_	China. Issuance of an "Electricity Demand-side Management
			(DSM) Implementation Measures" regulation in 2010.
	1	1	(2011) Implementation measures regulation in 2010.

Policy types	Best Practice Policies	Exemplars
	Utility ESCOs	- China's establishment of a number of subsidiary ESCOs.
		- APERC CEEDS' analysis of best practices in ESCOs China
	Utility white certificates	- PEEREA. Trading Mechanisms for Delivering Energy
		Efficiency
		- Italy. White certificate scheme (2005)
		- France. The French white certificate scheme CEE (Certificats
		d'economie d'energie, Energy Saving Certificate)
	Utility IFI finance for utility	- China Utility based Energy Efficiency Programme (CHUEE).
	energy efficiency	- Switzerland pro-kilowatt tender. China.
	Utility voluntary energy	- Portugal Demand Side Energy Efficiency Plan (PPEC).
	efficiency programmes,	- South Africa ESKOM.
	including reductions in	- EU District Heating - Article 14 of the EU Energy Efficiency
	Transmission and distribution	Directive 2012/27/EU
	losses	
	Existing homes	- Netherland's revolving fund.
	insulation/weatherization	- New Zealand Warm Up Heat Smart.
		- China Heat Reform and Building Energy Efficiency Project.
		- PEEREA. Cogeneration and District Heating – Best Practices
		in Municipalities.
	New and existing homes and	- EU Directive on Energy Performance of Buildings.
	buildings – minimum energy	- APERC CEEDS. Building codes and Labelling.
Policies for	Performance standards	
Households	(MEPS) via Building Codes	$\mathbf{L}_{1} = \mathbf{L}_{1} = \mathbf{L}_{1} = \mathbf{L}_{1} = \mathbf{L}_{2} $
Homes and	Energy Efficiency	- Ireland. The Energy Performance Certificates scheme (2009)
Appliances	certification of buildings	
11	MEPS, Standards and	- EU Eco-design Directive.
	labelling for household	- Korea. Manufacturing of many types of appliances, and
	appliances	 operation of an extensive product efficiency programme. APERC CEEDS. Appliance Energy Efficiency Standards and
		Labelling
	Endorsement of highest	- ENERGY STAR. This United States Environmental
	efficiency appliances	Protection Agency (EPA) - DoE programme
	Efficient lighting	- UNEP-GEF en.lighten Initiative.
	Fiscal policies (taxation and	- France. 'Bonus–malus' scheme.
	user	- Trance. Donus-marus seneme.
	charges) for transport	
	Passenger Light Duty Vehicle	
	(LDV) Fuel Economy	
	Standards (VFES) and	
	Labelling	
Transport	Heavy Duty Vehicle (HDV)	- HDV VFES enacted in Canada and the United States in 2013.
D	Fuel	
Passenger	Economy Standards (VFES)	
and Freight	and Labelling	
	Eco driving	- Canada Eco Driver programme
	Public Transport and low	- Poland EBRD-EIB public-private funding of efficiency
	energy	upgrades to Warsaw metro and tram companies in 2011.
	Modes	- Nigeria Lagos State Transport Master Plan (2005).
		- APERC CEEDS best practices in Energy Efficient Urban
		Passenger Transportation.
Business	Energy management,	- Ireland. Achievement of ISO 50001 certification by the
Sector	including ISO50001	Sustainable Energy Authority.
		- Clean Energy Solutions Centre (CESC).
Industry	Commercial Buildings	- China. The Top 10,000 Energy-using Enterprise

Policy types	Best Practice Policies	Exemplars
and		- Sweden. The Swedish industrial efficiency programme
Commerce		successfully
		- European Energy Manager (EUREM) standardized training
	Energy management capacity	- Australia. The Commercial Building Disclosure (CBD)
	Building	Program
		- Sweden. Requirement for building owners are to provide an
		energy performance certificate for their buildings.
	Small and medium enterprises	- Germany. Learning Energy Efficiency Networks (LEEN)
	(SME): Industry networks	support innovative
		- Ireland. Irish Sustainable Energy Authority SME programme
		(2007-2011)
		- Switzerland / Germany. Energy Efficiency Networks (EEN)
		- China. The Institute for Industrial Productivity (IIP) Supply
		Chain Initiatives Database
	MEPS for industrial	- EU Eco-design Directive
	equipment	
	Voluntary agreements	- Netherlands. Long tradition of voluntary agreements (VA)
		- Canada. The Canadian Industry Program for Energy
		Conservation (CIPEC)
		- Finland voluntary agreement programme 2009 -2016
	Industry innovation and	- Japan. Replacing incandescent lamps to LED
	exports	- Netherlands. The energy-saving technology manufacturing
		and services industry
		- Ireland. Sales of energy efficiency related products (mostly
		insulation and efficient lighting)

Source: Compiled from data presented in "Best Policy Practices for Promoting Energy Efficiency (2015). United Nations Economic Commission for Europe.